Kent Cleanroom Wall Mounted Bump Rail



STAINLESS



Kent Stainless Bump Rails are perfect alternative to, or complement for, our Wall Guards and Corner Guards

The wall mounted version, KCWBR-50 helps with surfaces that are not suitable for floor mounting - where ease of access for cleaners is critical for example.

This Cleanroom style Tubular Bump Rail is typically supplied mounted on round bar posts with a circular base plate and visible dome head fixings as standard or an option for countersunk fixings.

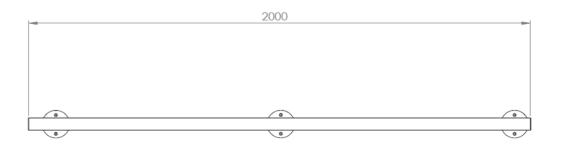
Features:

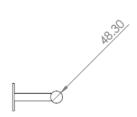
- 2mm thick steel
- 320 grit satin finish
- Dome head or Countersunk **Fixings**
- Grade 304L stainless steel as standard

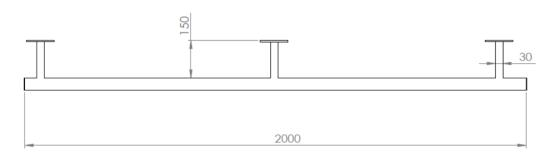










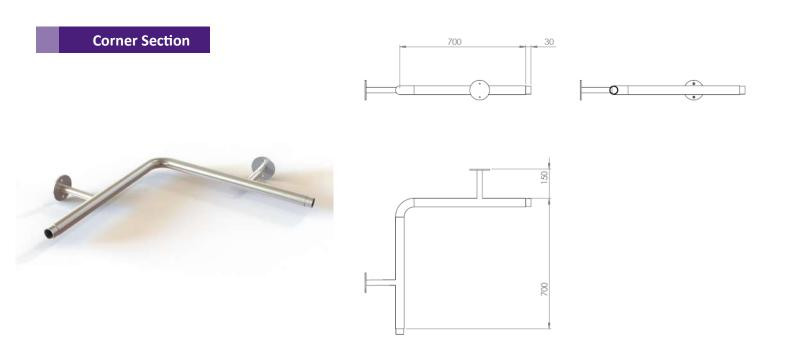


Product Code	Length	Height	Diameter
Kent Airport Bump Rail KCWBR-50	1000mm	150mm	50mm
Kent Airport Bump Rail KCWBR-50	2000mm	150mm	50mm
Kent Airport Bump Rail KCWBR-50	3000mm	150mm	50mm



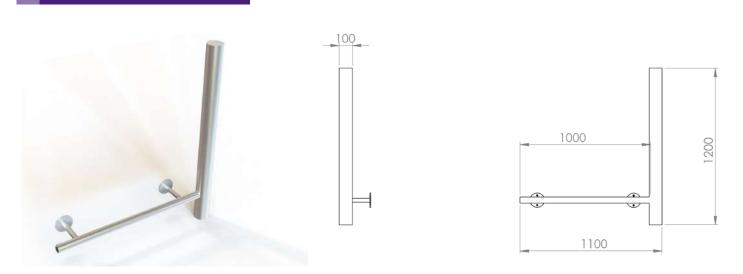


KENT CLEANROOM WALL MOUNTED BUMP RAIL



Append (CS) Kent Cleanroom Wall Mounted Bump Rail KCWBR 50 (CS) 90deg. State Angle From 45deg. to 175deg.

Integrated Bollard End



Append (IBE) Kent Cleanroom Wall Mounted Bump Rail KCWBR 50 (IBE) 1200mmx100mm State Height & Diameter desired





KENT CLEANROOM WALL MOUNTED BUMP RAIL

Specify

Choose your steel: Grade 304L Stainless steel Grade 316L Stainless steel

Customise your size, or go with our standard 1000mm x 2150mm x 50 mm (See size chart page 2 for dimensions)

Specify:

Kent Cleanroom Wall Mounted Bump Rail (KCWBR 50); Grade 304L Stainless Steel; L:1000mm, H: 150mm, W:50mm; 2mm Thick Steel; Satin Finish 320 Grit Polish; Visible Dome Fixings.

Choose your thickness: 2mm 3mm

Choose your base: Visible Dome Fixings Countersunk Fixings







KENT CLEANROOM WALL MOUNTED BUMP RAIL

Maintenance of Stainless Steel


Clean the stainless steel components using warm water with a mild detergent with a nonabrasive cloth or sponge. Heavier stains may require the use of a nylon-scouring pad or a stainless steel cleaner.

To remove paint or graffiti use a cloth and Alkaline or solvent paint strippers according to type of paint. In the case of a bead blasted finish, where abrasive cleaning is required, always use a random circular rubbing action with a cloth.

In the case of brushed finishes the surface consists of uniform fine 'scratches' running in one direction so where abrasive cleaning is required always use a straight back and forward rubbing action in the direction of the grain using soap and warm water.

Rust spots or 'tea stains' can occur on the surface of the material, these are normally caused by contamination from ordinary mild steel, particularly in areas where construction work has been undertaken. Such stains can be removed using Rust Remover 410.

In cases where the surface is severely stained because of severe environmental conditions or scratched due to misuse, it may still be possible to restore the original finish using chemicals such as Oxalic Acid solution. There are many stainless steel polishes available to enhance the surface finish.





Kent Stainless Ltd

Ardcavan, Wexford, Ireland

 TEL NO:
 +353 53 9143216

 UK FREEPHONE:
 0800 376 8377

 FAX:
 +353 53 9141802

 WEB:
 www.kentstainless.com

 EMAIL:
 info@kentstainless.com

